

How many companies can claim to have their roots in what was once a country inn?



From this... (in 1900)

But in 1900, 'start ups' were not quite what they are today, and there certainly wasn't as much freedom or choice. However, company founder Mathias Wiemann was soon having to open a larger workshop, and acquiring his first machinery put him firmly on the path to slow but consistent growth, resulting in the company of today's size and presence.

The former inn is now an area of 98,000m², of which 48,000m² contain the production, administration and storage facilities. Around 600 people are employed – it's the second largest employer in the town of Osnabrück in Northern Germany. Wiemann is still privately owned by the family: at the helm today is the founder's great grandson, Markus Wiemann, who took over from his father in 2005.

Wiemann today is one of Germany's leading bedroom manufacturers, specialising in semifitted collections in both modern and traditional styles. Every day, between 400 and 500 bedrooms are put on the road to destinations throughout Europe and beyond.



... To this (today)

Wiemann bedroom furniture is manufactured to the highest standards in its highly mechanised, very efficient factory, which is accredited to the international quality management assurance standard ISO 9001: 2000. Products are also approved under the German BQ quality mark scheme.

The specifications are surprisingly high in relation to the price. Panels are made from 15/18 mm thick high grade chipboard and wrapped in top quality printed foils using the latest printing technologies available, so all our wood finishes look and even feel incredibly realistic. Every day eight truckloads of high quality particle board are used to make 10,000 individual components, which are then used to make specific orders. We do not keep stock as this could increase the risk of damage.

Wiemann make over 200 ranges of bedroom furniture for markets all over Europe. We have selected what we feel are the most suitable for British tastes – but they all have a distinctive European style. A varied design policy that can adapt almost instantly to changing market requirements is the foundation on which the company's present role is based.



RANGES AND COLOURS

C = carcase

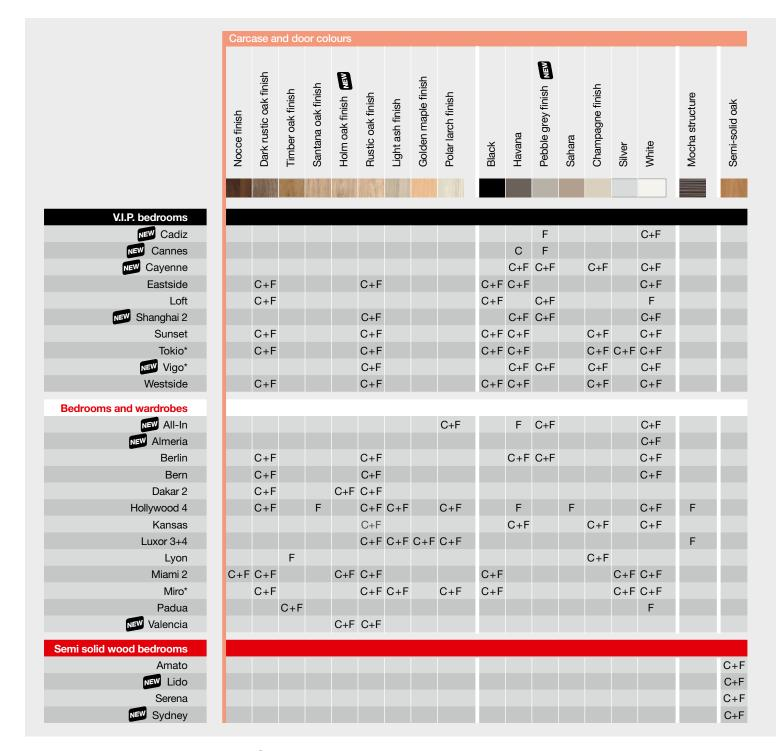
F = front

C+F = carcase and front

X = available

(X) = not available in all options

* universal chest of drawer range



PRODUCT OVERVIEW

Door colours					Wardrobe mechanisms						Wardrobe frames			Beds										
Black glass	Graphite glass	Havana glass	Pebble grey glass NEW	Sahara glass	Silver glass	Champagne glass	Magnolia glass	White glass	Mirrored glass	Hinged doors	Hinged doors & drawers	Bi-fold doors	Bi-fold doors & drawers	Sliding doors	Overbed units	Extended corner units	Walk-in corner units	Passe-partout frame	Cornice	Side profile	3 ft (90 × 190 cm)	4 ft 6 (140 x 190 cm)	5 ft (150 x 200 cm)	6 ft (180 x 200 cm)
								F						Χ				Х	Χ	X		(X)	Х	Х
		F	F						F	Х	Х			Χ				(X)				Χ	Χ	Χ
			F			F		F	F	Х	Χ							(X)	(X)					
F		F	_				F	F	F	Х	Χ	.,	.,			X	X	X	X				X	X
F		_	F				F	F	F	V	V	X	X	V		X	X	X	X			00	X	X
F	F	F	F			F	F	F	F	Х	Χ			X		Х		X	X			(X)	X	X
F	F	F				F	F	F	_					^				^	^				X	X
		F	F			F	•	F													(X)	Х	X	X
F		F				F	F	F	F					Χ		Χ	Х				(74)	7	,,	
		F	F					F	F	Х								Х	Х					
		Г							F	X	Х				Х	Х	Х	^	X			Х	Χ	Х
F			F	F			F	F	F	X				Χ		X		(X)				X	X	
									F	Х								()	(X) X			Χ	Х	Χ
									F	Х								(X)	(X)			Χ	Χ	Х
F				F	F			F	F					Х				X		Χ		(X)	Х	Х
		F				F		F	F			Χ	Χ			Х	X	Х	Χ			Х	Х	Х
									F	Х	X				Χ	X	Χ		Χ		(X)	Χ	Χ	Χ
									F			Χ	Χ	Χ				Х	(X)			Χ	Χ	Χ
F	F							F	F					Χ						X				
F	F			F	F		F	F	_									0.0					X	X
									F	X	X			Х		V		(X)	~				X X	X X
									-	Х	Χ					Х			(X)				Χ	X
						F			F			Χ		X				X	X				Χ	X
				_			F		F	Х	Χ		X	X		Χ	X	(X)	(X)		Х		V	X
		F		F			F	F	F			X	X	X				X	X				Х	X
		F						F	F					X				(X)						



How to order bedrooms.

Wiemann bedrooms offer a wide variety of ranges and products all pictured in easy-to-handle price lists. Each product is defined by a 6 digit product code consisting of the dedicated model number (3 digits) and the item itself (another 3 digits, article number).

On the first page of each price list you find the model number, which clearly defines the range and its finish/colour. The column "Art. no." on the following pages shows the items available with the dedicated range.

For example:

Art. no. 218 575,

which clearly describes a hinged-door wardrobe with 7 doors out of the Eastside range, carcase and front colour dark rustic oak finish, with 3 parsol bronze mirrored doors, width 350 cm, height 216 cm, depth 58 cm



2.

Select your carcase design & model number.

Please read header carefully.

3.

400

Select your product & reference number.

V.i.P.

575

Eastside.

Hinged-door wardrobes

Wooden doors in combination with Parsol bronze mirrored doors

1 door 1 parsol bronze mirrored door righ

218 575

218

How to order accessories.

V.I.P. Bedrooms

Accessories in "Silver design" are part of each range. Please see range price list.



1.

Pick model number from the range price list.



Bedrooms and Wardrobes

For matching accessories in "Treeline" please see separate accessories price list.



1.

Pick model number **106** (Treeline)



Semi Solid Wood Bedrooms

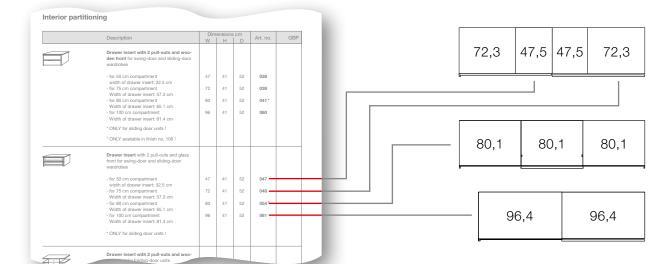
For matching accessories in "Alder finish" please see separate accessories price list.



1.

Pick model number **108** (Alder finish)





2


Pick compartment of wardrobe to display accessories (see price list)

3,

Pick accessories matching compartment width



Additional hanging rails for any ranges need to be selected from accessories price list.



12_CADIZ | 14_CANNES | 16_CAYENNE | 18_EASTSIDE | 20_LOFT | 24_SHANGHAI 2 | 26_SUNSET | 28_TOKIO



30_VIGO | 32_WESTSIDE | 34_ACCESSORIES V.I.P.








Sliding-door wardrobes

doors in carcase colour or coloured glass with highlights in pebble grey finish, W 250 and 300 cm





Passe-partout frame* with or without LED lights

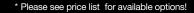
Cornice* with or without LED lights



Side profiles







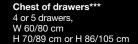
** drawers in white or pebble grey finish, feet in chrome

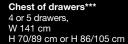
*** drawers in white or pebble grey finish, feet in black or chrome



Bedside cabinet** 2 drawers,

W 60 cm H 48 cm







4 ft 6, 5 ft or 6 ft

Bed

Dressing bench

with upholstered faux leather cushion in pebble grey and chrome legs, W 141 cm

with headboard in faux leather

pebble grey with straight corners,



Bed

Dressing bench

with upholstered faux leather cushion in pebble grey, W 120 cm


with headboard in faux leather

pebble grey with round corners, 5 ft or 6 ft









Carcase and door colour

White


Door colours

Pebble grey finish

Handles and trims in chrome.

White glass







Hinged-door wardrobes

doors in pebble grey finish or coloured glass with mirrored glass, W $50-375\ cm$

W 30 - 373 CIII







Super depth left 71 cm | W 183-333 cm | Normal depth right 85 cm | Super depth left 85 cm | Super depth right 71 cm | Super depth right 71 cm




Passe-partout frame* without LED lights

Hinged-door wardrobes with extended depth

super depth left or right, doors in pebble grey finish or glass pebble grey, W 183, 233, 283 and 333 cm







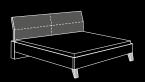


Super depth left 71 cm Normal depth right 85 cm



Combi wardrobes with extended depth

super depth left or right, doors and drawers in pebble grey finish or pebble grey glass, W 183, 233, 283 and 333 cm



Bed with headboard in faux leather pebble grey and bed frame in pebble grey finish, 4ft6, 5ft or 6ft



Bedside cabinet** floating, 2 drawers, W 60 cm



Chest of drawers***
4 or 5 drawers,
W 60/80 cm
H 70/89 cm or H 86/105 cm



Chest of drawers***
4 or 5 drawers,
W 141 cm
H 70/89 cm or H 86/105 cm

- * Please see price list for available options!
- ** drawers in pebble grey finish or coloured glass
- *** drawers in carcase colour, pebble grey finish or coloured glass, feet in black or chrome



Dressing bench

with upholstered faux leather cushion in havana or pebble grey and chrome feet, W 141 cm For available bedside cabinets and chest of drawers please see VIGO.







Havana

Door colours

Pebble grey glass


Mirror

Crystal mirror

Handles in chrome.

Pebble grey finish





doors in carcase colour or coloured glass W 50 – 400 cm

doors in carcase colour or coloured glass with mirrored glass W 200 – 400 cm









Super depth left 71 cm Normal depth right 85 cm








Hinged-door wardrobes with extended depth

super depth left or right, doors in carcase colour or coloured glass, W 183, 233, 283 and 333 cm









Super depth left 71 cm Normal depth right 85 cm

	W 183	-333 (cm	
Normal depth left 85 cm				Super depth right 71 cm

Passe-partout frame* without LED lights



Cornice*
without LED lights

* Please see price list for available options!


Combi wardrobes with extended depth

super depth left or right, doors and drawers in carcase colour or coloured glass, W 183, 233, 283 and 333 cm











White glass

Champagne finish

White



All wardrobes are available in two heights: 216 and 236 cm. Available with glass overlays for side panels!




















Hinged-door wardrobes

doors in carcase colour, coloured glass or mirrored glass, W 50 - 400 cm







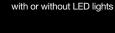













Cornice*



Passe-partout frame*

with or without LED lights

Combi wardrobes

doors and drawers in carcase colour, coloured glass or mirrored glass, Height 216 cm: 2 drawers/Height 236 cm: 3 drawers W 50 – 400 cm



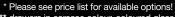
Extended corner unit door in carcase colour, coloured glass or mirrored glass, W 93 cm



Walk-in corner unit doors in carcase colour, coloured glass or mirrored glass, W 130 cm



Bed with faux leather headboard, 5 ft or 6 ft



** drawers in carcase colour, coloured glass or top drawer in coloured glass

*** doors and drawers in carcase colour or coloured glass, doors in carcase colour and drawers in coloured glass or top drawer in coloured glass



Bedside cabinet** 2 drawers, W 40, 60 cm



Bedside cabinet** 3 drawers. W 40, 60 cm



Chest of drawers** 5 drawers, W 60 cm



Chest of drawers** 5 large drawers, W 141 cm



Combination dresser*** 2 doors, 5 drawers in centre, W 141 cm













White glass

Magnolia glass



All wardrobes available with trims in either chrome, black, white or havana.

Handles in chrome.




All wardrobes are available in two heights: 216 and 236 cm.

















Wardrobes with bi-fold-panorama doors


doors in carcase colour, white, coloured glass or mirrored glass, W 50 - 400 cm



Extended corner unit door in carcase colour, white, coloured glass or mirrored glass, W 93 cm



Walk-in corner unit doors in carcase colour, white, coloured glass or mirrored glass, W 130 cm



Passe-partout frame* with or without LED lights

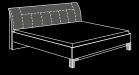


Cornice*
with or without LED lights

Available with glass overlays for side panels!

Combi wardrobes with bi-fold-panorama doors see next page

- * Please see price list for available options!
- ** drawers in carcase colour, white or coloured glass



Bed with faux leather headboard, 5 ft or 6 ft



Bed with headboard with trims, 5 ft or 6 ft



Bedside cabinet** 2 drawers, W 60 cm



Bedside cabinet**
3 drawers,
W 60 cm



Chest of drawers** 4 drawers, W 75 cm



Chest of drawers** 4 large drawers, W 149 cm

















White glass



White


Mirror Parsol bronze mirror

Handles in chrome.






All wardrobes are available in two heights: 216 and 236 cm.



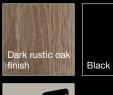
Combi wardrobes with bi-fold-panorama doors* doors and drawers in carcase colour, white or coloured glass, W 50 – 400 cm

* You can choose as many drawers as you like!











Door colours





Mirror

Magnolia glass



Handles in chrome.






Hinged-door wardrobes with glass doors or mirrored doors, single-coloured or bicoloured, W 50 and 100 cm



All wardrobes are available in two heights: 216 and 236 cm. Available with glass overlays for side panels!






Sliding-door wardrobes
with glass doors or mirrored doors, single-coloured or bicoloured,
2 doors = W 150 and 200 cm
3 doors = W 250, 280 and 300 cm
4 doors = W 300, 330 and 400 cm with synchronous opening




Extended corner unit with glass door or mirrored door, single-coloured, W 93 cm


















Combi wardrobes

with glass doors, single-coloured or bicoloured, W 100 – 400 cm



Passe-partout frame* with or without LED lights



Cornice* with or without LED lights



Bed with faux leather headboard, 4 ft 6, 5 ft or 6 ft





Bedside cabinet** 3 drawers, W 60 cm



Bedside cabinet** 3 drawers, W 60 cm



Chest of drawers** 4 drawers. W 75 cm



Chest of drawers** 4 large drawers, W 149 cm




Chest of drawers*** 6 drawers, W 75 cm















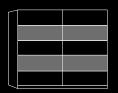
Mirror

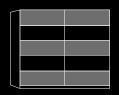
Carcase and door colours

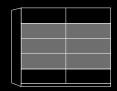
Door colours















All wardrobes are available in two heights: 217 and 236 cm.





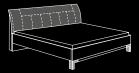
Sliding-door wardrobes doors with ten door bays, door bays can be arranged individually.

Height 217 cm: W 200, 250 and 300 cm Height 236 cm: W 200, 250, 300, 350 and 400 cm

Passe-partout frame* with or without LED lights

Cornice* with or without LED lights

* Please see price list for available options!



Bed with faux leather headboard, 5 ft or 6 ft



Bed with headboard with trims, 5 ft or 6 ft



Bedside cabinet 2 drawers, W 40/60 cm



Bedside cabinet 3 drawers, W 40/60 cm H 48/64 cm



Chest of drawers 5 drawers, W 60 cm




Chest of drawers 5 large drawers, W 141 cm



Combination dresser 2 doors, 5 drawers in centre, W 141 cm









Havana



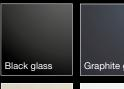






Door colours

Champagne glass





White glass



Mirror



All wardrobes available with handles and trims in either chrome, white, black, havana or champagne finish.



Bedside cabinets, chests and combination dressers are available with drawers in carcase colour, white, coloured glass, or also in carcase colour with the top drawer in white or coloured glass.

Combination dressers are also available with doors and drawers in white or coloured glass.



Bedside cabinet 2 drawers, W 40 cm



Bedside cabinet 2 drawers, W 60 cm



Bedside cabinet 3 drawers, W 40 cm



Bedside cabinet 3 drawers, W 60 cm



Chest of drawers 5 drawers, W 60 cm



Chest of drawers 5 large drawers, W 141 cm



Combination dresser*
2 doors, 5 drawers in centre,
W 141 cm



Bed with faux leather headboard, 5 ft or 6 ft



Dressing bench**
with upholstered faux leather cushion,
W 120 cm



Dressing bench with storage** with upholstered faux leather cushion, W 120 cm



^{**} not available in black, silver and havana





























Carcase and door colours



Drawer/Door colours



Handles in chrome or silver.



Bedside cabinets, chests and combination dresser are available with drawers and doors in carcase colour, white, champagne finish, havana, pebble grey finish or coloured glass, with feet in black or chrome





Bedside cabinet 2 drawers, W 40/60 cm H 29/47 cm



Bedside cabinet 2 drawers, W 40/60 cm H 38/56 cm



Bedside cabinet 2 drawers, W 40/60 cm H 43/61 cm



Bedside cabinet 3 drawers, W 40/60 cm H 48/67 cm



Bedside cabinet 3 drawers, W 40/60 cm H 53/71 cm



Bedside cabinet 3 drawers, W 40/60 cm H 63/81 cm





Dresser2 doors,
W 80 cm
H 70/89 cm or H 86/105 cm



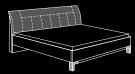
Chest of drawers 4 or 5 drawers, W 40/60/80/141 cm H 70/89 cm or H 86/105 cm



Combi dresser 2 doors, 4 or 5 drawers in centre, W 141 cm H 70/89 cm or H 86/105 cm



Dressing bench with upholstered faux leather cushion in champagne, havana, white or pebble grey and chrome feet, W 141 cm



Bed* with faux leather headboard, 3ft, 4 ft 6, 5 ft or 6 ft



Bed** with headboard with trims, 3ft, 4 ft 6, 5 ft or 6 ft




^{**} headboard in carcase colour with top trim in white, champagne finish, havana or pebble grey finish; not available in pebble grey finish for bed size 3ft





















Drawer/Door colours

Champagne glass



White glass

Handles in chrome.



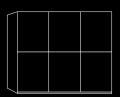
Sliding-door wardrobes


2 doors = W 150 and 200 cm

3 doors = W 225, 250, 280 and 300 cm

4 doors = W 330 and 400 cm with synchronous opening







Two heights available: 217 and 236 cm

Available with glass overlays for side panels!










doors in carcase colour







doors in carcase colour and 1-4 glass doors or mirrored doors



Extended corner unit door in carcase colour, coloured glass or mirrored glass, W 93 cm



Walk-in corner unit doors in carcase colour, coloured glass or mirrored glass, W 130 cm

doors in coloured glass and 1-4 mirrored doors



Bedside cabinet* 2 drawers, W 40/60 cm



Bedside cabinet* 3 drawers, W 40/60 cm



Chest of drawers* 5 drawers, W 60 cm



Chest of drawers*
5 large drawers,
W 141 cm



Combination dresser**
2 doors, 5 drawers in centre,
W 141 cm



** doors and drawers in carcase colour or coloured glass, doors in carcase colour and drawers in coloured glass or top drawer in coloured glass















White glass

Champagne

glass



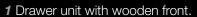
All wardrobes available with handles and trims in either chrome, black, white, havana or champagne finish.



Our VIP bedrooms have that extra touch of sophistication and interior design, yet still underpins the outstanding value of these "premier bedrooms".







- 2 Interior lights. 3 Trouser pull-out.
- 4 Utensil pull-out. 5 Shoe rack.
- **6** Laundry unit. **7** Drawer unit with glass fronts.







Please see range price list.

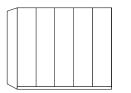














Hinged-door wardrobes

doors in carcase colour, coloured glass or mirrored glass, W 50 - 400 cm



Passe-partout frame* with or without LED lights



Cornice*

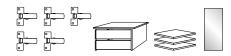
with or without LED lights

- * Please see price list for available options!
- ** drawers in carcase colour or coloured glass
- *** doors and drawers in carcase colour or coloured glass

Accessory upgrade - basic package



For wardrobe width 200 cm door cushioners for all 4 doors, drawer insert with 2 drawers, interior mirror



For wardrobe width 250 cm

door cushioners for all 5 doors, drawer insert with 2 drawers, 3 shelves, interior mirror



For wardrobe width 300 cm

door cushioners for all 6 doors, drawer insert with 2 drawers, 3 shelves, interior mirror



Bedside cabinet**

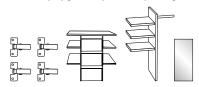
2 drawers, W 50 cm



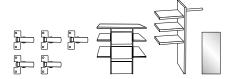
Bedside cabinet**

3 drawers, W 50 cm

Accessory upgrade - premium package

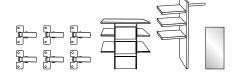


For wardrobe width 200 cm door cushioners for all 4 doors, drawer insert with 3 drawers, laundry shelf insert, interior mirror



For wardrobe width 250 cm

door cushioners for all 5 doors, drawer insert with 3 drawers, laundry shelf insert, interior mirror



For wardrobe width 300 cm

door cushioners for all 6 doors, drawer insert with 3 drawers, laundry shelf insert, interior mirror



Chest of drawers**

4 drawers, W 75 cm



Combination dresser***

2 doors, 4 drawers in centre,

W 149 cm



Basic Package



Premium Package







Pebble grey finish



Door colours







Mirror



Handles in chrome.





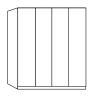
All wardrobes are available in two heights: 216 and 236 cm.

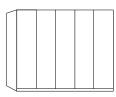
Overbed units see next page

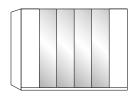


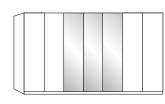


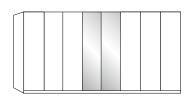












Hinged-door wardrobes

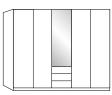
doors in carcase colour or mirrored glass, W 33 - 400 cm

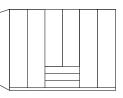


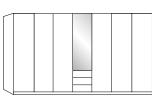


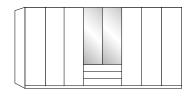












Combi wardrobes

doors in carcase colour or mirrored glass with drawers in carcase colour, W 50 - 400 cm







Extended corner unit door in carcase colour or mirrored glass, W 93 cm



Cornice*

with or without LED lights

* Please see price list for available options!







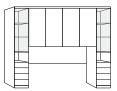
White





Handles in chrome.

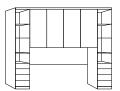




Overbed unit

in carcase colour, with towers 40 cm in carcase colour, 4 drawers underneath, above open compartment with glass door and 2 glass shelves, W 230 cm for bed width 140 cm W 250 cm for bed width 150/160 cm

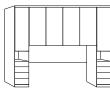
All wardrobes are available in two heights: 216 and 236 cm.



Overbed unit

in carcase colour, with towers 40 cm in carcase colour, 4 drawers underneath, above open compartment and 2 wooden shelves,

W 230 cm for bed width 140 cm W 250 cm for bed width 150/160 cm W 270 cm for bed width 180 cm



Overbed unit

in carcase colour, with towers 40 cm in carcase colour, 4 drawers underneath, above open compartment with wooden door and 2 wooden shelves, W 230 cm for bed width 140 cm W 250 cm for bed width 150/160 cm



W 270 cm for bed width 180 cm

Comfort bed* wooden headboard

with bedding box 4 ft 6, 5 ft or 6 ft



Comfort bed*

wooden headboard with bookrest 4 ft 6, 5 ft or 6 ft

Comfort bed*

space saving wooden headboard 4 ft 6, 5 ft or 6 ft



_

W 270 cm for bed width 180 cm

* with round feet or high footboard



Bedside cabinet

3 drawers, W 40/60 cm H 48/53/63 cm



Chest of drawers

4 or 5 drawers, W 40/60/80/141 cm H 70/86 cm



Combination dresser

2 doors, 4 or 5 drawers in centre, W 141 cm H 70/86 cm









Corner units and hinged-door wardrobes see previous page





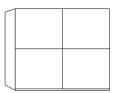
White

Mirror


Crystal mirror

Handles in chrome.

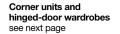


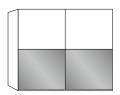


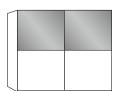
Sliding-door wardrobe door panels in carcase colour, W 150, 200, 250 and 300 cm

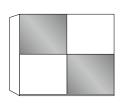


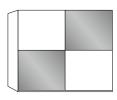
Sliding-door wardrobe door panels in coloured glass or mirrored glass, W 150, 200, 250 and 300 cm












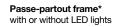




Sliding-door wardrobe
2 door panels in carcase colour and 2 door panels in coloured glass or mirrored glass,
W 150, 200, 250 and 300 cm



* Please see price list for available options!















Pebble grey finish







Door colours



Magnolia glass



White glass

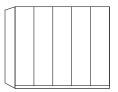



Mirror



Handles in silver.










Hinged-door wardrobes

plain, mirrored or highlight-coloured doors, W 50 – 300 cm



Passe-partout frame* without LED lights

Cornice* without LED lights



Bed 4 ft 6 or 5 ft



Bedside cabinet** 2 drawers, W 50 cm



Bedside cabinet** 3 drawers, W 50 cm



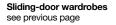
Chest of drawers** 4 drawers, W 47/75 cm



Chest of drawers** 8 drawers, W 93 cm



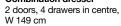
Extended corner unit door in carcase colour, mirrored glass or coloured glass, W 93 cm



- * Please see price list for available options!
- ** drawers in carcase colour, coloured glass or top drawer in coloured glass



Combination dresser**


























Door colours







Mirror



Handles in silver.







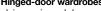








Hinged-door wardrobes plain or mirrored doors, W 50 – 300 cm







Bed 4 ft 6, 5 ft or 6 ft



Bedside cabinet 2 drawers, W 50/60 cm



Bedside cabinet 3 drawers, W 50/60 cm



Chest of drawers 4 drawers, W 47/75 cm



Chest of drawers 8 drawers, W 93 cm



Combination dresser 4 drawers left, 1 door right, W 93 cm



* Please see price list for available options!

Cornice* without LED lights

Combination dresser

2 doors, 4 drawers in centre, W 149 cm















Carcase and door colours





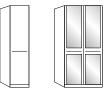


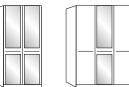


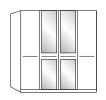
Handles in matt chrome.

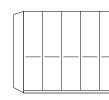


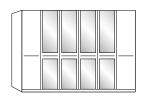




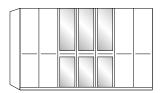









Wardrobes include either cornice or passe-partout frame without LED lights.





Hinged-door wardrobes plain doors or mirrored doors, W 50 – 400 cm



Bed 4 ft 6, 5 ft or 6 ft



Bedside cabinet 3 drawers, W 50 cm



Chest of drawers 4 drawers, W 75 cm



Chest of drawers 8 drawers, W 93 cm



Combination dresser 2 doors, 4 drawers in centre, W 149 cm









Carcase and door colours










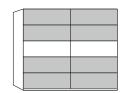
Mirror

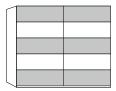
Handles in matt chrome.

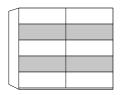


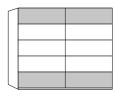


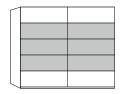












Sliding-door wardrobes Height 217 cm: W 200, 250 and 300 cm Height 236 cm: W 200, 250, 300, 350 and 400 cm



Passe-partout frame with or without LED lights, W 200 – 400 cm



Side profiles



Bed 4 ft 6, 5 ft or 6 ft



Bed 5 ft or 6 ft



Bedside cabinet 2 drawers, W 60 cm



Combination dresser 4 drawers left, 1 door right, W 93 cm



Chest of drawers 8 drawers, W 93 cm



Chest of drawers 4 large drawers, W 149 cm



Chest of drawers 4 drawers,

W 47/75 cm












Carcase and door colours









Door colours

Crystal mirror





Havana





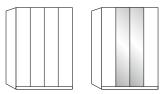


All wardrobes available with handles and trims in either chrome or light ash finish.

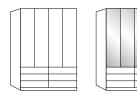


Mocha

structure



Wardrobes with bi-fold-panorama doors doors in carcase colour, coloured glass or mirrored glass, W 150 – 350 cm



Combi wardrobes with bi-fold-panorama doors doors and drawers in carcase colour, coloured glass or mirrored glass, W 150 – 350 cm



Extended corner unit door in carcase colour, coloured glass or mirrored glass, W 93 cm

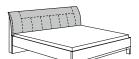


All wardrobes are available in two heights: 216 and 236 cm.

Walk-in corner doors in carcase colour, coloured glass or mirrored glass, W 130 cm



Passe-partout frame* Cornice* with or without LED lights with or without LED lights



Bed with faux leather headboard, 4 ft 6, 5 ft or 6 ft



with headboard with trims, 4 ft 6, 5 ft or 6 ft



Bedside cabinet**
2 drawers,
W 40/60 cm,
H 38/56
or 43/61 cm



Bedside cabinet**
3 drawers,
W 40/60 cm,
H 48/67, 53/71
or 63/81 cm



Chest of drawers**
4 or 5 drawers,
W 40 – 141 cm,
4 drawers = H 70/89 cm
5 drawers = H 86/105 cm



Combination dresser*** 2 doors, 4 or 5 drawers in centre, W 141 cm, 4 drawers = H 70/89 cm 5 drawers = H 86/105 cm

* Please see price list for available options!

** drawers in carcase colour or coloured glass

*** doors and drawers in carcase colour or coloured glass

SELF OPENING DOORS:





















finish





Door colours

White glass



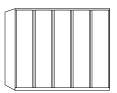


Mirror

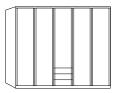
Handles in chrome.



All wardrobes are available in two heights incl. cornice: 220 and 240 cm.



Hinged-door wardrobes* with wooden or mirrored doors, W 33-400 cm



Combi wardrobes* with wooden or mirrored doors and 3 drawers, W 33-400 cm



Extended corner unit Walk-in corner unit with wooden or mirrored doors. with wooden or mirrored doors, W 130 cm



Dresser 2 doors. W 93 cm



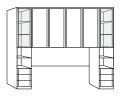
Dresser 2 doors, 2 drawers, W 93 cm



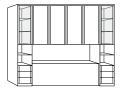
Chest of drawers** 5 drawers. W 40/60/93 cm

** not available in

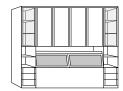
Rustic oak finish



Bridging unit combinations* with lights and back panel, W 215-310 cm



Bridging unit combination* with deep bookrest, with lights and back panel, W 215 or 235 cm



W 93 cm

Bridging unit combination* with bedding box with headboard pads in mocha. with lights and back panel, W 215 or 235 cm



- . open shelf above drawers . clear glass doors
- . mocha texture doors
- * wardrobes/bridging units include cornice without LED lights



Combination dresser** 5 drawers left,1 door right, W 93 cm



Combination dresser** 2 doors, 5 drawers in centre, W 125 cm



Comfort bed for bridging units wooden headboard with bedding box, bedside height 43 or 48 cm 4 ft 6, 5 ft or 6 ft



Comfort bed for bridging units wooden headboard with bookrest, bedside height 43 cm 4 ft 6. 5 ft or 6 ft



Comfort bed for bridging units space saving wooden headboard, bedside height 43 cm 4 ft 6, 5 ft or 6 ft



Comfort bed stand alone*** wooden headboard. bedside height 43 or 48 cm 3 ft, 4 ft 6, 5 ft or 6 ft



Comfort bed stand alone wooden headboard with bedding box. bedside height 43 or 48 cm 4 ft 6, 5 ft or 6 ft

For more occasional furniture please see price list!

*** not available in polar larch finish for bed size 3ft with bedside height 43 cm


















Door colour



Handles in chrome.



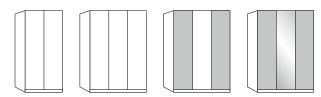


Luxor 3

Luxor 4







Wardrobes with bi-fold-panorama doors

doors in carcase colour, highlight colour or mirrored glass W 50 – 400 cm



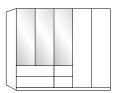
Passe-partout frame* with or without LED lights

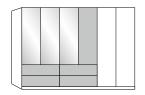


Cornice*
with or without LED lights









Combi wardrobes with bi-fold-panorama doors doors in carcase colour, highlight colour or mirrored glass with drawers in carcase colour or highlight colour, W 150 – 300 cm



** drawers in carcase colour or top drawer in highlight colour

*** doors and drawers in carcase colour or drawers in highlight colour



Bed with faux leather headboard, 4 ft 6, 5 ft or 6 ft



Bedside cabinet** 2 drawers, W 60 cm



Bedside cabinet** 3 drawers, W 60 cm



Chest of drawers** 5 drawers, W 40/60 cm



Chest of drawers** 5 large drawers, W 141 cm



Sliding-door wardrobe handles and trims in highlight colour H 216 cm: W 150, 200, 250 and 300 cm,

H 236 cm: W 150, 200, 250, 300 and 350 cm

Combination dresser*** 2 doors, 5 large drawers in centre, W 141 cm











Champagne finish

Door colour



Mirror

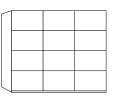


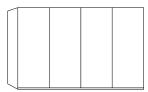
Handles in chrome.



Sliding-door wardrobes2 doors: W 150 and 200 cm
3 doors: W 225, 250, 280 and 300 cm
4 doors: W 330 and 400 cm

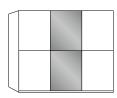







Two heights available: 217 and 236 cm

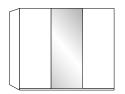


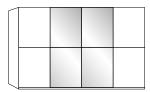




wooden doors in carcase colour







wooden doors in carcase colour and 1-4 glass doors



wooden doors in carcase colour and 1-4 mirrored doors

Side profiles





















finish















Door colours





Mirror









Bedside cabinet, 3 drawers

W 50 cm







Chests of 4 drawers

W 47 cm



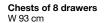


















Combination dresser W 149 cm













Chests and bedside cabinets are available with drawers in the carcase colour, with the top drawer in the application colour or all drawers in the application colour.

The doors of the cupboard are available in the carcase colour or in the application colour.


The doors of the combination chests are available in the carcase colour.

Beds are available in the carcase colour with the angled legs and headboard trims in either chrome or silver finish.

A "cosy bedtime atmosphere" can be created by adding LED lights to the bed headboards or even panels to the bedside cabinets with or without lights.



Carcase and door colours





Silver







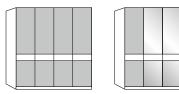


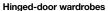
Door colours



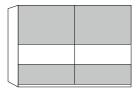
Handles in matt chrome.







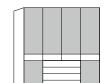
doors in highlight colour and centre doors in mirrored glass, W $50-300\ \text{cm}$

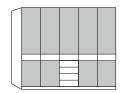


Sliding-door wardrobes

2 doors with cross-trim in carcase colour, W 250 and 300 cm







Combi wardrobes

doors in highlight colour and centre doors in mirrored glass with drawers in carcase colour, W 150 – 300 cm



Bed

with or without bedding box in headboard, 5 ft or 6 ft



Bedside cabinet** 3 drawers, W 50 cm



Chest of drawers** 4 drawers, W 75 cm



Chest of drawers** 4 large drawers, W 149 cm



Chest of drawers** 8 drawers, W 93 cm



Passe-partout frame*

* Please see price list for available options!

** drawers in highlight colour

*** doors and drawers in highlight colour

without LED lights

Combination dresser*** 4 drawers left, 1 door right, W 93 cm



Combination dresser*** 2 doors, 4 drawers in centre, W 149 cm











Carcase and door colour



Door colours

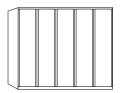



Crystal mirror

Mirror

Handles in matt chrome.



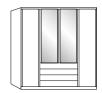




Hinged-door wardrobes

doors in carcase colour or mirrored glass, W 50-300 cm





Combi wardrobes

doors in carcase colour or mirrored glass with pull-outs in carcase colour, W 150-300 cm



Extended corner unit

door in carcase colour or mirrored glass, W 93 cm



* Please see price list or available options!





Bed 5 ft or 6 ft







Chest of drawers 5 drawers, W 60 cm



Combination dresser 5 drawers left, 1 door right, W 93 cm



Combination dresser 2 doors, 5 drawers in centre, W 125 cm



Dresser 2 doors, W 93 cm











Carcase and door colours






Mirror



Handles in matt chrome.



The interiors of each hinged or sliding door robe has a pleasing wood effect finish and there is a huge availability of storage options to personalise your robe.

















1 Trouser pull-out. 2 Drawer unit with glass front. 3 Tie and belt pull-out. 4 Utensil pull-out.
5 Drawer unit with 3 drawers and shelves, wooden front, for 100 cm compartment.
6 LED light screen for shelves.
7 Shoe rack.





 $72_\textbf{AMATO} \ | \ 74_ \ \textbf{LIDO} \ | \ 76_ \ \textbf{SERENA} \ | \ 78_ \ \textbf{SYDNEY} \ | \ 80_ \ \textbf{ACCESSORIES V.I.P.}$







Wardrobes with bi-fold-panorama doors

doors in coloured glass or mirrored glass, W 50 – 400 cm H 216 or 236 cm













Sliding-door wardrobes

doors in carcase colour with centre door in coloured or mirrored glass, 3 doors = W 250 and 300 cm 4 doors = W 330 and 400 cm with synchronous opening H 216 or 236 cm







with or without LED lights














* Please see price list for available options!

** drawers in carcase colour *** doors and drawers in carcase colour

Combi wardrobes with bi-fold-panorama doors

doors in coloured or mirrored glass and drawers in carcase colour, W 50 – 400 cm



Bed with faux leather headboard champagne, 5 ft or 6 ft



Bedside cabinet** 2 drawers. W 60 cm



Bedside cabinet** 3 drawers. 5 drawers. W 60 cm W 60 cm



Chest of drawers**



Chest of drawers** 5 drawers. W 141 cm



Combination dresser*** 2 doors, 5 drawers in centre, W 141 cm













Door colour



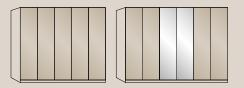
Mirror

Parsol bronze mirror

Handles in chrome.

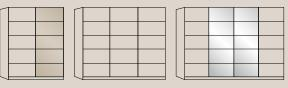


Extract of available articles.



Hinged-door wardrobes

doors in carcase colour, coloured glass or mirrored glass, W $50-400\ \text{cm}$



Sliding-door wardrobes

doors in carcase colour with centre door/s in coloured or mirrored glass, H 197 and 217 cm,

2 doors = W 200 cm

3 doors = W 250 and 300 cm

4 doors = W 330 and 400 cm with synchronous opening



Passe-partout frame*

with or without LED lights with or without LED lights



Cornice*

ut LED lights door in carcase colour, coloured glass or




mirrored glass,

W 93 cm

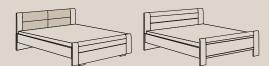
Extended corner unit Walk-in corner unit

doors in carcase colour, coloured glass or mirrored glass, W 130 cm



Combi wardrobes with bi-fold-panorama doors

doors in carcase colour or coloured glass with mirrored doors, drawers in carcase colour, W 50 – 400 cm $\,$



Bed

with wooden or faux leather headboard in magnolia and with closed or high footboard, 3 ft or 6 ft



Bedside cabinet**
3 drawers,

W 40/60 cm



Chest of drawers** 5 drawers, W 60/80 cm



Chest of drawers** 5 drawers.

5 drawers, W 141 cm



Combination dresser***

2 doors, 5 drawers in centre, W 141 cm



Combination laundry unit***

2 doors, 3 drawers, W 80 cm



** drawers in carcase colour

*** doors and drawers in carcase colour













Door colour





Mirror


Handles in solid oak.



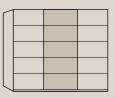
Extract of available articles.



Wardrobes with bi-fold-panorama doors with glass doors or mirrored doors, W 50 – 400 cm



H 216 or 236 cm



Sliding-door wardrobes front combination in solid wood and centre door/s in glass or mirror, 3 doors = W 250 and 300 cm 4 doors = W 330 and 400 cm with synchronous opening H 216 or 236 cm



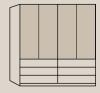
Passe-partout frame* with or without LED lights

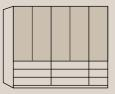
Cornice* with or without LED lights

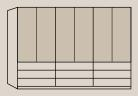


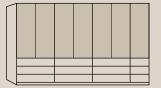


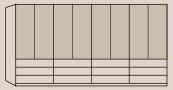












with glass doors, W 50 – 400 cm

Combi wardrobes with bi-fold-panorama doors**

** You can choose as many drawers as you like!



Bed with faux leather headboard, 5 ft or 6 ft



Bedside cabinet 2 drawers, W 60 cm



Bedside cabinet 3 drawers, W 60 cm



Dresser 2 doors, W 80 cm



Chest of drawers 5 drawers, W 60 cm



Chest of drawers 5 drawers, W 141 cm



Combination dresser 2 doors, 5 drawers in centre, W 141 cm







^{*} Please see price list for available options!







Door colours





Mirror




Handles in chrome.




Extract of available articles.









Sliding-door wardrobes doors in coloured glass or mirrored glass, incl. passe-partout frame without lights, 2 doors = W 200 3 doors = W 250







Chest of drawers* 5 drawers, W 60 cm



Chest of drawers* 5 drawers, W 141 cm

* drawers in carcase colour or coloured glass









Door colours





Mirror



Handles in solid oak.



The interiors of each hinged or sliding door robe has a pleasing wood effect finish and there is a huge availability of storage options to personalise your robe.









Please see seperate accessories price list.



- 1 Drawer unit with 3 drawers and shelves, wooden front.
- 2 Laundry unit with shelves. 3 Trouser pull-out.
- 4 Drawer unit with 2 drawers, glass fronts.
- 5 Tie and belt pull-out.



M.: 1 : 100 = 1cm = 1m	M.: 1 : 50 = 2cm = 1m	
		Objekt Anschrift / Delivery address:
		Breite / Width of Room:
		Länge / Length of Room:
		Höhe / Height of Room:
		Plan your personal bedroom. Please highlight any kind of features having an impact on positioning and fitting of your bedroom products:
		windows, doors, sockets (power & telephone), radiators, chimney, fire places, sloping flooring and ceiling, etc.
		WIEMANN
		made in germany
Modell / Range: Modell-Nr. / Range no.:	Modellfarbe / Colour: Kommission / Reference: ADM / A	Agent: Datum / Date:



